MSAC Application 1686.1

¹⁷⁷Lutetium PSMA i&t for metastatic castrate resistant prostate cancer

This application form is to be completed for new and amended requests for public funding (including but not limited to the Medicare Benefits Schedule (MBS)). It describes the detailed information that the Australian Government Department of Health requires to determine whether a proposed medical service is suitable.

Please use this template, along with the associated Application Form Instructions to prepare your application. Please complete all questions that are applicable to the proposed service, providing relevant information only. Applications not completed in full will not be accepted. The separate MSAC Guidelines should be used to guide health technology assessment (HTA) content of the Application Form

Should you require any further assistance, departmental staff are available through the Health Technology Assessment Team (HTA Team) on the email below to discuss the application form, or any other component of the Medical Services Advisory Committee process.

Email: <a href="http://https:/

PART 1 – APPLICANT DETAILS

1. Applicant details (primary and alternative contacts)

	,
	Partnership details: A group of academic specialists, co-sponsored by the Australian Association of Nuclear Medicine Specialists (AANMS)
	Corporation name: Australian Association of Nuclear Medicine Specialists
	ABN: 711 586 422 67
	Primary contact name: REDACTED
	Primary contact numbers
	Business: REDACTED
	Mobile: REDACTED
	Email: REDACTED
	Alternative contact name: REDACTED
	Alternative contact numbers
	Business: REDACTED
	Mobile: REDACTED
	Email: REDACTED
2.	Are you a consultant acting on behalf on an applicant?
	☐ Yes ☑ No
3.	(a) Are you a lobbyist acting on behalf of an Applicant?
	☐ Yes ☑ No
	(b) If yes, are you listed on the Register of Lobbyists?
	N/A
	(c) Have you engaged a consultant on your behalf?
	N/A

PART 2 – INFORMATION ABOUT THE PROPOSED MEDICAL SERVICE

4. Application title

Lu 177 PSMA i&t for men with metastatic castrate resistant prostate cancer

5. Provide a succinct description of the medical condition relevant to the proposed service (no more than 150 words – further information will be requested at Part F of the Application Form)

Prostate cancer is one of the commonest cancers in Australia with one in every 6-8 men diagnosed in their lifetimes and subsequently despite therapy, progressive disease termed "metastatic castrate resistant prostate cancer" is responsible for the deaths of approximately 3000 Australian men every year. Once in the castrate resistant state, 5-year survival is around 20%. While there has been an expansion of effective therapies in this space (androgen signalling inhibitors, PARP inhibitors, chemotherapy) their efficacy is often short lived, morbidity remains high and life expectancy short. Pain and marrow failure related to bone metastases is a particular issue, as is renal impairment and sepsis from ureteric obstruction from enlarging lymph nodes. Many new treatments only target a small proportion of this population, leaving the majority with persistently limited treatment options.

6. Provide a succinct description of the proposed medical service (no more than 150 words – further information will be requested at Part 6 of the Application Form)

The MSAC assessment of the application in July 2022 (ADAR 1686), had concluded that there was a high clinical need for this population with advanced disease, and the consumer preference for ¹⁷⁷Lu PSMA therapy over the comparators of best supportive care (BSc) and cabazitaxel. The evidence provided a high certainty that ¹⁷⁷Lu PSMA i&t therapy is acceptably safe, and effective, but the cost effectiveness ratio (ICER) was too high and uncertain. Therefore, this economic resubmission is intended to address the high ICER issue by modulating the number of doses required based on patient response on routine PSA testing.

PSMA targeted radionuclide therapy is an emerging new class of therapy for the treatment of metastatic castrate resistant prostate cancer. The treatment is a targeted intravenous radiotherapy which enters the cancer cell via the PSMA receptor, which is overexpressed in prostate cancer, with expression increasing in metastatic and castrate resistant disease. Recent randomised trials in this class of treatments have demonstrated improved overall survival compared to standard of care treatment, and improved treatment responses (PSA and radiographic), pain control and quality of life compared to cabazitaxel chemotherapy. Importantly, toxicity is low, and the treatment is well tolerated by around 80% of men with mCRPC.

To date all prospective trials have been undertaken using 177Lu PSMA-617 which is under patent with Novartis, who have no plans to apply for registration in Australia. PSMA 617 and PSMA i&t are almost identical peptides with equivalent clinical responses and toxicities. GLP produced Lu PSMA i&t is currently being offered around Australia under the SAS and is approved by DVA for veterans. There is no available formal funding, leading to inequitable access to treatment in this effective class of drugs for men suffering from a painful lethal condition.

Lu PSMA i&t is a non-pharma supported (feasible) off-patent product with equivalent clinical responses to an un-available well-validated highly effective new treatment for men with mCRPC (Lu PSMA 617).

, , , , , , , , , , , , , , , , , , , ,
(a) Is this a request for MBS funding?
∑ Yes □ No
(b) If yes, is the medical service(s) proposed to be covered under an existing MBS item number(s) or is a new MBS item(s) being sought altogether?
☐ Amendment to existing MBS item(s) ☐ New MBS item(s)

7.

	(c)	If an amendment to an existing item(s) is being sought, please list the relevant MBS item number(s) that are to be amended to include the proposed medical service/technology:
	N/A	· ·
	(d)	If an amendment to an existing item(s) is being sought, what is the nature of the amendment(s)?
	N/A	
	(e)	If a new item(s) is being requested, what is the nature of the change to the MBS being sought?
	nev	A new item which also seeks to allow access to the MBS for a specific health practitioner group A new item that is proposing a way of clinically delivering a service that is new to the MBS (in terms of v technology and / or population) A new item for a specific single consultation item A new item for a global consultation item(s)
	(f)	Is the proposed service seeking public funding other than the MBS?
	=	Yes No
	(g)	If yes, please advise:
	-	
8.	Wh	at is the type of medical service/technology?
		Therapeutic medical service Investigative medical service Single consultation medical service Global consultation medical service Allied health service Co-dependent technology Hybrid health technology
9.		investigative services, advise the specific purpose of performing the service (which could be one or re of the following):
	N/A	·
10.	Doe	es your service rely on another medical product to achieve or to enhance its intended effect?
		Pharmaceutical / Biological Prosthesis or device No
11.		If the proposed service has a pharmaceutical component to it, is it already covered under an existing rmaceutical Benefits Scheme (PBS) listing?
	=	Yes No
	(b)	If yes, please list the relevant PBS item code(s):
	N/A	·
	(c)	If no, is an application (submission) in the process of being considered by the Pharmaceutical Benefits Advisory Committee (PBAC)?
	_	Yes (please provide PBAC submission item number below) No
	(d)	If you are seeking both MBS and PBS listing, what is the trade name and generic name of the pharmaceutical?
	N/A	

12.	(a) If the proposed service is dependent on the use of a prosthesis, is it already included on the Prostheses List?
	☐ Yes ☐ No
	(b) If yes, please provide the following information (where relevant):
	N/A
	(c) If no, is an application in the process of being considered by a Clinical Advisory Group or the Prostheses List Advisory Committee (PLAC)?
	☐ Yes ☑ No
	(d) Are there any other sponsor(s) and / or manufacturer(s) that have a similar prosthesis or device component in the Australian marketplace which this application is relevant to?
	☐ Yes ☑ No
	(e) If yes, please provide the name(s) of the sponsor(s) and / or manufacturer(s):
	N/A
13.	Please identify any single and / or multi-use consumables delivered as part of the service?
	N/A

PART 3 – INFORMATION ABOUT REGULATORY REQUIREMENTS

14. (a) If the proposed medical service involves use of a medical device, in-vitro diagnostic test, pharmaceutical product, radioactive tracer, or any other type of therapeutic good, please provide details

Type of therapeutic good: 177 Lu PSMA i&t

Manufacturer's name: GLP compliant production as per TGA exemption

Sponsor's name: A group of academic specialists, co-sponsored by the Australasian Association of Nuclear Medicine Specialists (AANMS)

(b) Has it been listed on the Australian Register of Therapeutic Goods (ARTG) by the Therapeutic Goods Administration (TGA)? If the therapeutic good has been listed on the ARTG, please state the ARTG identification numbers, TGA-approved indication(s), and TGA-approved purpose(s).

ARTG ID: Not listed

	Production of 177 Lu PSMA i&t is currently through the TGA exemption for production of radiopharmaceuticals in public or private hospitals for local use and not for on-sale
	(c) If a medical device is involved, has the medical device been classified by TGA as a Class III OR Active Implantable Medical Device (AIMD) under the TGA regulatory scheme for devices?
	☐ Class III ☐ AIMD ☐ N/A
	(d) Is the therapeutic good classified by TGA for Research Use Only (RUO)?
	No
15.	(a) If not listed on the ARTG, is the therapeutic good to be used in the service exempt from the regulatory requirements of the <i>Therapeutic Goods Act 1989</i> ?
	✓ Yes (If yes, please provide supporting documentation as an attachment to this application form)✓ No
	Production of 177 Lu PSMA i&t is currently through the TGA exemption for production of radiopharmaceuticals in public or private hospitals for local use and not for on-sale. A network of academic Theranostics departments across Australia have undergone accreditation for production of GLP compliant Lu PSMA for trial purposes.

This method of production was successfully used in the recent publication of the TheraP trial (Lancet Feb 2021) with patients treated with GLP academic radio-pharmacy produced Lu PSMA across 11 sites around Australia – safely with no SAE or significant events related to production.

Multiple prospective randomised trials with 177Lu PSMA 617 are currently open across Australia utilising the ARTnet accredited radio-pharmacy network developed between and across academic centres.

GLP compliant production is routinely used in nuclear medicine departments for radio-pharmacy production across Australia and has been a safe, cost effective, highly accessible model for production of radiopharmaceuticals. It is proposed that the production of 177Lu PSMA i&t be continued along this model of production.

Column 1 Item No.	Column 2 Therapeutic goods			
13	radiopharmaceutical cold kits that are:			
	 (a) containers of sterile reagents to which radioisotope is adde immediately before injection into patients; and 			
	(b) manufactured by a radiochemist or a pharmacist in a public of private hospital for subsequent extemporaneous compounding and dispensing for use by, or in connection with:			
	(i) a patient of that hospital; or			
	(ii) a patient of another public or private hospital in the same State or Territory			

Importantly, there is significant precedent as the production of TGA exempt GLP radiopharmaceutical use is widespread across Australia and is already receiving Medicare reimbursement for a number of indications including:

- 1. Ga 68 DOTATATE for imaging of neuroendocrine malignancy
- 2. All Tc labelled products
- 3. 177 Lu DOTA therapy is also funded across Australia using a variety of state government funded initiatives and is produced using TGA exemption for GLP production of radiopharmaceuticals in hospital settings.

As noted in Section 1.3 of ADAR 1686, GLP production of ¹⁷⁷Lu-PSMA-i&t is currently available through the TGA exemption for production of radiopharmaceuticals in public or private hospitals for local use and not for on-sale. For use in trials, a network of academic theranostics departments across Australia have undergone accreditation for production of GLP compliant ¹⁷⁷Lu PSMA. Both treatment and imaging radiopharmaceuticals are produced across Australia using GLP compliant production methods including:

- 1. ⁶⁸Ga PSMA MSAC approved for GLP compliant production.
- 2. Ga DOTATATE MSAC approved for GLP compliant production.
- 3. 177 Lu DOTA multiple approvals for funding using state processes across Australia.
- 4. ¹⁷⁷Lu-PSMA-617 all production across Australia for multiple trials using GLP compliant production methods.
- 5. ¹⁷⁷Lu-PSMA-i&t produced for patient doses across Australia under the SAS scheme.

(b)	If the therapeutic good is <u>not ARTG listed</u> , is the therapeutic good in the process of being considered by TGA?
	Yes No
(c)	If the therapeutic good is NOT in the process of being considered by TGA, is an application to TGA being prepared?
	Yes (please provide details below) No

PART 4 – SUMMARY OF EVIDENCE

16. Provide one or more recent (published) high quality clinical studies that support use of the proposed health service/technology. At 'Application Form lodgement', please do not attach full text articles; just provide a summary.

The pivotal trials of VISION and TheraP which informed the evidence for the effectiveness and safety of ¹⁷⁷Lu PSMA presented in the ADAR used ¹⁷⁷Lu PSMA-617. MSAC concluded from the evidence available that these two products are mutually noninferior and thus considered the evidence for ¹⁷⁷Lu PSMA-617 to be relevant for ¹⁷⁷Lu PSMA i&t. MSAC accepted the high certainty from the evidence that ¹⁷⁷Lu PSMA i&t therapy is acceptably safe and effective (*1686 Ratified PSD, pg. 2*). Unfortunately, the incremental cost effectiveness ratio (ICER) was too high and uncertain for public funding to be recommended. Therefore, the basis of this economic resubmission is to address the ICER, by adjusting the number of treatment cycles based on PSA response on routine testing (see PART 8 – COST INFORMATION).

	Type of study design	Title of journal article or research project	Short description of research	Website link to journal article or research	Date of publication
	Lu PSMA i&t evid	ence			
1	Retrospective	Factors affecting overall survival and progression -free survival in patients with metastatic castration resistant prostate cancer received 177Lu PSMA i&t Ogen Bulbul et al Hell J Nucl Med 2020;23(3):229-239	45 men with mCRPC treated with 164 cycles Lu PSMA i&t at 6-8 weekly intervals. PSA response rate (>50% decline) was 33%. Median OS and PFS 17.1 months and 7.4 months ²	10.1967/s002449912201	2020
2	Retrospective	Treatment Outcome, Toxicity, and Predictive Factors for Radioligand Therapy with ¹⁷⁷ Lu-PSMA-I&T in Metastatic Castration-resistant Prostate Cancer ³	Clinical experience with RLT using 177-lutetium—labeled PSMA-I&T in 100 patients were treated under a compassionate use protocol with 319 cycles (median two cycles, range 1–6). Eligibility criteria were <u>abiraterone</u> or <u>enzalutamide</u> , previous taxane-based chemotherapy or chemoineligibility, and positive PSMA-ligand uptake at <u>positron-emission</u> tomography scan. The ¹⁷⁷ Lu-PSMA-I&T was given 6–8	https://www.sciencedirect.co m/science/article/abs/pii/S03 0228381830873X?via%3Dihu b	June 2019

	Type of study design	Title of journal article or research project	Short description of research	Website link to journal article or research	Date of publication
		Heck et al; European Urology Volume 75 Issue 6 June 2019 920- 926	weekly with an activity of 7.4 GBq up to six cycles. Prostate-specific antigen decline of ≥50% was achieved in 38 patients (38%), median clinical progression-free survival (cPFS) was 4.1 mo, and median overall survival (OS) was 12.9 mo. Treatment-emergent hematologic grade 3/4 toxicities were anemia (9%), thrombocytopenia (4%), and neutropenia (6%). Grade 3/4 nonhematologic toxicities were not observed. RLT with ¹77Lu-PSMA-I&T showed good activity in more than one-third of patients with late-stage mCRPC at low toxicity.		
3	Retrospective	177Lu-Labeled Prostate-Specific Membrane Antigen Radioligand Therapy of Metastatic Castration-Resistant Prostate Cancer: Safety and Efficacy Richard P. Baum*1, Harshad R. Kulkarni*1, Christiane Schuchardt1, Aviral Singh1, Martina Wirtz2, Stefan Wiessalla1, Margret Schottelius2, Dirk Mueller1, Ingo Klette1, and Hans-Jürgen Wester. The journal of nuclear medicine. Vol. 57 No.7 July 2016 ¹	56 mCRPC patients underwent PSMA radioligand therapy (RLT) with 177Lu-PSMA. 68Ga-PSMA PET/CT was used for patient selection and follow-up after PSMA RLT. Dosimetry was performed in 30 patients. Results: 177Lu-PSMA demonstrated high absorbed tumor doses (median, 3.3 mGy/MBq). All patients tolerated the therapy without any acute adverse effectsThe severity of pain was significantly reduced in 2 of 6 patients (33.3%). A decrease in prostate-specific antigen levels was noted in 45 of 56 patients (80.4%). The median progression-free survival was 13.7 mo, and the median overall survival was not reached during follow-up for 28 mo.	10.2967/jnumed.115.168443	2016
4	Retrospective	Clinical Outcomes of ¹⁷⁷ Lu-PSMA Radioligand Therapy in Earlier and Later Phases of Metastatic Castration-Resistant Prostate Cancer Grouped by Previous Taxane Chemotherapy. Thomas W Barber, Aviral Singh, Harshad R Kulkarni, Karin Niepsch, Baki	167 patients with mCRPC who underwent ¹⁷⁷ Lu-PRLT. Clinical outcome for taxan-pre-treated and taxane-naïve patients was assessed by overall survival (OS), radiographic progression-free survival, and prostate-specific antigen (PSA) response rate. Of the 167 patients treated with ¹⁷⁷ Lu-PRLT, 83 were Taxane-pretreated and 84 were Taxane-naïve. Median OS was 10.7 mo for T-pretreated patients and 27.1 mo for T-naïve patients.	10.2967/jnumed.118.216820	2019

	Type of study design	Title of journal article or research project	Short description of research	Website link to journal article or research	Date of publication
		Billah , Richard P Baum J Nucl Med2019 Jul;60(7):955-962 ⁴	Median radiographic progression-free survival was 6.0 mo for T-pretreated patients and 8.8 mo for T-naïve patients. PSA response assessment was evaluable in 132 patients and seen in 25 of 62 (40%) Taxane-pretreated patients and 40 of 70 (57%) Taxane-naïve patients.		
5	Meta-analysis of Lu PSMA i&t and Lu PSMA- 617	Lutetium-177-labelled antiprostate-specific membrane antigen antibody and ligands for the treatment of metastatic castrate-resistant prostate cancer: a systematic review and metanalysis. R J S Calopedos, V Chalasani, R Asher, L Emmett, H Woo. Prostate Cancer Prostatic Dis 2017 Sep;20(3):352-360 ⁵	A systematic review was conducted using electronic databases up to December 2016. The main outcome of interest was anti-tumour biochemical response of ¹⁷⁷ Lu-PSMA, analysing two measures: 'any PSA decline' and '>50% decline' from baseline. Abstracts and proportions were summarised by chemical type (¹⁷⁷ Lu-J591/DKZ/I&T). The pooled proportion of patients with any PSA decline was 68% (95% confidence interval (CI): 61-74). The pooled proportion of patients with >50% PSA decline was 37% (95% CI: 22-52).	10.1038/pcan.2017.23	2017
	Lu PSMA -617 Evid	dence	,		1
5	Randomised Phase III	Lutetium-177-PSMA-617 for Metastatic Castration-Resistant Prostate Cancer. Oliver Sartor, Johann de Bono, Bernd J Krause, VISION Investigators. ⁶ N Engl J Med. 2021 Jun 23. doi: 10.1056/NEJMoa2107322. PMID: 34161051	International, open-label, phase 3 trial evaluating ¹⁷⁷ Lu-PSMA-617 in patients with mCRPC previously treated with a positive (⁶⁸ Ga)-labeled PSMA-11 PET scans. Patients were randomly assigned in a 2:1 ratio to ¹⁷⁷ Lu-PSMA-617 (7.4 GBq every 6 weeks for four to six cycles) or standard care. Primary end points were imaging-based progression-free survival and 831 patients randomized. ¹⁷⁷ Lu-PSMA-617 significantly prolonged progression-free survival (median, 8.7 vs. 3.4 months; P<0.001) and overall survival (median, 15.3 vs. 11.3 months; P<0.001).	https://pubmed.ncbi.nlm.nih. gov/34161051/	June 2021
	Randomised Phase II	[¹⁷⁷ Lu]Lu-PSMA-617 versus cabazitaxel in patients with metastatic castration-resistant	Multicentre, unblinded, randomised phase 2 trial at 11 centres in Australia. Men with mCRPC for whom cabazitaxel was considered the standard treatment. Men	NCT03392428.	February 202

Type of study design	Title of journal article or research project	Short description of research	Website link to journal article or research	Date of publication
	prostate cancer (TheraP): a randomised, open-label, phase 2 trial Michael S Hofman, Louise Emmett, Ian D Davis Lancet 2021 Feb ⁷ 27;397(10276):797-804.	underwent [⁶⁸ Ga]Ga-PSMA-11 and 2-flourine-18[¹⁸ F]FDG) PET with PET eligibility criteria for the trial PSMA-positive disease, and no discordant FDG-sites. 160 men randomised(1:1) to [¹⁷⁷ Lu]Lu-PSMA-617 (6·0-8·5 GBq intravenously every 6 weeks for up to six cycles) or cabazitaxel (20 mg/m²) Primary endpoint was prostate-specific antigen (PSA) response. PSA responses were more frequent among men in the [¹⁷⁷ Lu]Lu-PSMA-617 group than in the cabazitaxel group (65 vs 37 PSA responses; 66% vs 37% by intention to treat; difference 29% p=0·0016). Grade 3-4 adverse events occurred in 33% with [¹⁷⁷ Lu]Lu-PSMA-617 53% with cabazitaxel. Lu-PSMA-617 is a new effective class of therapy and a potential alternative to cabazitaxel.	https://pubmed.ncbi.nlm.nih. gov/33581798/	
Prospective single centre	[177 Lu]-PSMA-617 radionuclide treatment in patients with metastatic castration-resistant prostate cancer (LuPSMA trial): a single-centre, single-arm, phase 2 study 8. Michael S Hofman John Violet, Shahneen Sandhu Lancet Oncol 2018 Jun;19(6):825-833	Single-arm, single-centre, phase 2 trial, men with progressive mCRPC. Patients underwent screening with PSMA and FDG-PET/CT to confirm high PSMA-expression. Eligible patients received up to four cycles of intravenous [177Lu]-PSMA-617, at six weekly intervals. The primary endpoint was PSA response. 43 men were screened to identify 30 patients eligible for treatment. The mean administered radioactivity was 7·5 GBq per cycle. 17 (57%) of 30 patients (95% CI 37-75) achieved a PSA decline of 50% or more. No treatment-related deaths. The most common toxic effects were grade 1 dry mouth 87%, grade 1 transient nausea 50%, and G1-2 fatigue in(50%). Objective response in nodal or visceral disease was reported in 82%).	https://www.ncbi.nlm.nih.gov/pubmed/29752180	Australian New Zealand Clinical Trials Registry, number 1261500091 583.
Prospective single centre phase I/II	Phase I/II Trial of the Combination of ¹⁷⁷ Lutetium Prostate specific Membrane Antigen 617 and Idronoxil (NOX66) in Men with	32 men with progressive mCRPC previously treated with taxane-based chemotherapy (91% treated with both docetaxel and cabazitaxel) and abiraterone. Screening with ⁶⁸ Ga PSMA and ¹⁸ FDG PET. Men received up to six	https://www.ncbi.nlm.nih.gov/ pubmed/32758400	

Type of study design	Title of journal article or research project	Short description of research	Website link to journal article or research	Date of publication
	End-stage Metastatic Castration- resistant Prostate Cancer (LuPIN) ⁹ Megan Crumbaker Sarennya Pathmanandavel, Louise Emmett Eur Urol Oncol 2020 Aug 2; S2588- 9311(20)30093-6	cycles of LuPSMA-617 (7.5 GBq) on day 1, with escalating doses of NOX66 on days 1-10 of a 6-wk cycle. Common AEs included xerostomia, fatigue, and anaemia. Anal irritation attributable to NOX66 occurred in 28%. PSA responses: 91% (29/32) had any PSA response and 62.5% (20/32) had a PSA fall of >50% (95% CI 45-77). Median PSA progression-free survival 6.1 mo (95% CI 2.8-9.2) and median overall survival 17.1 mo (95% CI 6.5-27.1).		

17. Identify <u>yet-to-be-published</u> research that may have results available in the near future (that could be relevant to your application). Do not attach full text articles; this is just a summary.

	Type of study design	Title of research	Short description of research	Website link to research	Date
1.	Randomised phase 3 treatment trial	SPLASH trial A Phase 3, Open-Label, Randomized Study Evaluating Metastatic Castrate Resistant Prostate Cancer Treatment Using PSMA [Lu-177]-i&t Therapy After Second-line Hormonal Treatment.	The primary objective of the study is to determine the efficacy of [Lu-177]-PNT2002 ([Lu-177]-PSMA-I&T) versus abiraterone or enzalutamide in delaying radiographic progression in patients with mCRPC. The study will randomize treatment in 390 patients in a 2:1 ratio to receive either [Lu-177]-PSMA i&t (Arm A), or enzalutamide or abiraterone (Arm B). Patients in Arm B who experience radiographic progression per central review and meet protocol defined eligibility, may crossover to receive [Lu-177]-PNT2002. All patients will be followed in long-term follow-up for at least 5 years from the first therapeutic dose, death, or loss to follow up (Part 3).	https://www.clinicaltrials.gov/ct2/show/NCT04647526	Commenced February 2021 Expected to finalise results 2029.
2.	Prospective Phase II Randomised trial	ENZA-p trial protocol: a randomized phase II trial using prostate-specific membrane antigen as a therapeutic target and prognostic indicator in men with metastatic castration-resistant prostate cancer treated with enzalutamide (ANZUP 1901) ¹⁰ Louise Emmett Shalini Subramaniam , lan D Davis BJU Int 2021 May 24.doi: 10.1111/bju.15491	ENZA-p (ANZUP 1901) is an open-label, randomized, two-arm, multicentre, phase 2 trial. Participants are randomly assigned (1:1) to treatment with enzalutamide 160 mg daily alone or enzalutamide plus ¹⁷⁷ Lu-PSMA-617 7.5 GBq on Days 15 and 57. Two additional ¹⁷⁷ Lu-PSMA-617 doses are allowed, informed by Day-92 Gallium-68 (⁶⁸ Ga)-PSMA positron emission tomography (PET; up to four doses in total). The primary endpoint is prostate-specific antigen (PSA) progression-free survival (PFS). Other major endpoints include radiological PFS, PSA response rate, overall survival, health-related quality of life, adverse events and cost-effectiveness.	https://www.ncbi.nlm.nih.gov/ pubmed/34028967	Commenced August 2020

Type of study design	y	Title of research	Short description of research	Website link to research	Date
3. Phase	e II pomised significant signi	JpFrontPSMA: a randomized phase 2 study of sequential ¹⁷⁷ Lu-PSMA-617 and docetaxel vs docetaxel in metastatic hormone-naïve prostate cancer (clinical trial protocol) ¹¹ Nattakorn Dhiantravan, Louise Emmett, Michael S Hofman, Arun A Azad BJU nt 2021 Mar 7.doi: 10.1111/bju.15384	UpFront PSMA is an open-label, randomized, multicentre, phase 2 trial, recruiting 140 patients at 12 Australian centres. Key eligibility criteria include: prostate cancer with a histological diagnosis within 12 weeks of screening commencement; PSA >10 ng/mL at diagnosis; ≤4 weeks on ADT; high-volume prostate-specific membrane antigen (PSMA)-avid disease with a maximum standardized uptake value >15; Patients are randomized 1:1 to experimental treatment, Arm A (177 Lu-PSMA-617 7.5GBq q6w × 2 cycles followed by docetaxel 75 mg/m² q3w × 6 cycles), or standard-of-care treatment, Arm B (docetaxel 75 mg/m² q3w × 6 cycles).	(<u>NCT04343885)</u>	Commenced April 2020

PART 5 – CLINICAL ENDORSEMENT AND CONSUMER INFORMATION

We wish to note the input that was provided by a total of 20 organisations and 24 individuals, the overwhelming majority of which were strongly supportive of the application (MSAC 1686). This included support from numerous bodies including patient advocacy and consumer organisations (e.g. Advanced Prostate Cancer Support Group Australia), as well as specialist cancer centres (e.g. Peter MacCallum Cancer Centre) and medical oncology societies (e.g. Medical Oncology Group of Australia). Consumers consider that there is a great unmet need for this therapy (177Lu PSMA) because of its benefits relating to extension of life, improvement in quality of life, and improved pain control compared with chemotherapy. ESC also noted feedback from a specialist that the treatment is well tolerated, improves survival and reduces the need for pain medication (Application 1686 ESC Report p. 4).

18. List all appropriate professional bodies/organisations representing the health professionals who provide the service. For MBS-related applications ONLY, please attach a brief 'Statement of Clinical Relevance' from the most relevant college/society.

Fellows of the Australian Association of nuclear medicine specialists.

We strongly support the MSAC recommendation - As noted in Section 1.5.2 of the ADAR. The administration of 177Lu-PSMA will be provided by credentialled nuclear medicine specialists who are appropriately trained in theranostics with suitable experience. Appropriate accreditation will be overseen by the Committee for Joint College Training in Nuclear Medicine (CJCT) of the Royal Australasian College of Physicians (RACP) and the Royal Australian and New Zealand College of Radiologists (RANZCR), which monitors and reviews training requirements in nuclear medicine training, and provide appropriate supervision for theranostics accreditation.

19. List any professional bodies / organisations that may be impacted by this medical service (i.e. those who provide the comparator service):

There is no direct comparator service.

This is a new class of agents for the treatment of prostate cancer.

The current sponsors of cabazitaxel (PBS item: 4376H, 7236W) will be affected by this medical service.

20. List the consumer organisations relevant to the proposed medical service (noting there is <u>NO NEED</u> to attach a support letter at the 'Application Lodgement' stage of the MSAC process):

Prostate Cancer Foundation Australia

Movember Foundation

ANZUP Cancer Trials Group consumer panel.

Parliamentarians for prostate cancer

Letters of support were provided as part of the submission.

21. List the relevant sponsor(s) and / or manufacturer(s) who produce <u>similar</u> products relevant to the proposed medical service:

Lu PSMA 617 is a patented product owned by Novartis – which is almost identical to Lu PSMA i&t chemically. This has not been registered in Australia, with no plan for it to be registered in Australia. A conservative estimate of cost would be, likely that the commercial version would be 8-10 times more expensive

This is particularly problematic – as a lot of high-profile evidence in Lu PSMA 617 has been developed with Australian researchers and patients, with ongoing prospective trials enrolling in Australia. However, patients and doctors are unable to provide Australian men with the clinical benefits from this new class of agents – that they have been developing the evidence for.

Doctors and authorities in Australia must work together to solve this problem for men with metastatic prostate cancer- we must work to make this class of agents available.

22. Nominate two experts that can be contacted about the proposed medical service, and current clinical management of the condition:

Name of expert 1: REDACTED

Telephone number(s): **REDACTED**

Email address: REDACTED

Justification of expertise: REDACTED

Name of expert 2: REDACTED

Telephone number(s): **REDACTED**

Email address: REDACTED

Justification of expertise: **REDACTED**

PART 6 – POPULATION (AND PRIOR TESTS), INTERVENTION, COMPARATOR, OUTCOME (PICO)

PART 6a - INFORMATION ABOUT THE PROPOSED POPULATION

23. Define the medical condition, including providing information on the natural history of the condition and a high level summary of associated burden of disease (in terms of both morbidity and mortality):

Metastatic castrate refractory prostate cancer is a disease that was responsible for the deaths of over 3000 men in Australia in 2020. The natural history of prostate cancer varies with its presentation and features. At one extreme is men who present with de novo metastatic disease (known as mHSPC – metastatic hormone sensitive prostate cancer). These men compromise about 10% of all the initial presentations of prostate cancer annually. These men are usually treated with ADT (Androgen deprivation therapy) that remove physiological testosterone from their body to control their cancer, before considering the need for further therapies such as high potency testosterone antagonists /synthesis inhibitors such as enzalutamide/ abiraterone or the consideration of chemotherapy (docetaxel, cabazitaxel) used as needed as the disease progresses. Recent data from large studies in this mHSPC population suggests that median OS in this population exceeds 4 years

However, the majority of men with metastatic castrate refractory prostate cancer (mCRPC) are men who have had their primary prostate cancer previously treated (either by surgery or radiation therapy, or both) and who have had PSA relapse and the development of metastases. These men will thereafter be treated with ADT, with its ensuing side-effects relating to testosterone depletion (hot flashes, loss of bone/ muscle mass, loss of libido, increased risk of dementia) and thereafter a combination of agents as above over a course of 3-7 years of treatment on average (5-year survival is poor).

Aside from the morbidity associated with mCRPC, with is the lethal disease state, there is also significant morbidity associated with treatment-refractory disease exacerbated by the bone-tropic pattern of spread in the cancer as it progresses. Generally, approximately 30% of men with prostate cancer require the use of opioid analgesia during the course of their disease for metastases. Indeed, skeletal-related events (SREs) have clinically meaningful and significant impact on health-related QOL, with physical, emotional, and functional wellbeing all declining after pathologic fractures and radiation therapy.

It is envisaged that 177 Lu PSMA i&t will be funded for men with metastatic castrate resistant prostate cancer who have already failed an androgen signalling inhibitor and first line chemotherapy and have progressive or symptomatic disease.

24. Specify the characteristics of patients with (or suspected of having) the medical condition, who would be eligible for the proposed medical service/technology (including details on how a patient would be investigated, managed and referred within the Australian health care system, in the lead up to being eligible for the service):

The eligible patient population proposed for ¹⁷⁷Lu-PSMA is discussed in PART 8 – COST INFORMATION.

It is proposed that men eligible for the proposed treatment would be required to have received at least 1 ASI (Androgen Receptor Signalling Inhibitor – Abiraterone/ Enzalutamide/ Darolutamide via PBS/ RPBS) as well as at least 1 line of chemotherapy (Docetaxel +/- Cabazitaxel via PBS/RPBS) in the setting of metastatic castrate refractory prostate cancer.

The nature of the patient population will vary depending on emerging indications for these drugs under the PBS. The 4 common pathways that currently exist (without cabazitaxel) would be

- (i) ADT/Abiraterarone/Enzalutamide (RPBS only) -> Docetaxel
- (ii) ADT alone -> Abiraterone/Enzalutamide (predicted intolerance) -> Docetaxel
- (iii) ADT/Docetaxel -> Abiraterone/Enzalutamide
- (iv) ADT -> Docetaxel -> Abiraterone/Enzalutamide

In any of the examples above, the criteria for progression off the last line of therapy to consider Lu-PSMA would generally be a combination of PSA progression, symptomatic progression and radiological progression (on CT/bone scan or PSMA PET). A PSMA-PET scan would be required to assess the baseline suitability for Lu-PSMA treatment. It would therefore also be required that the men have disease characteristics on PSMA- PET scans that "in the opinion of a nuclear medicine physician would warrant benefit from PSMA-radioligand therapy". Over 80% of men in this clinical stage have disease 'deemed suitable for Lu PSMA therapy' on PSMA PET imaging.

Patients being considered for Lu PSMA therapy will be referred by their oncology specialist for clinical and imaging assessment and therapy administration with an accredited theranostics specialist in an accredited theranostics facility as defined by the position statement for minimum standards for theranostics by the Australian association of nuclear medicine specialists. Theranostics specialists will liaise closely with the oncology specialists to ensure optimal quality and seamless health care provision.

Management of the patients on Lu-PSMA (in current trials up to 6 doses) will follow standard assessment procedures - the combination of biochemical (PSA), SPECT and PET molecular imaging and symptomatic assessments will define the appropriateness (or not) of continuing the treatment until the patient is no longer clinically benefiting.

PART 6b - INFORMATION ABOUT THE INTERVENTION

25. Describe the key components and clinical steps involved in delivering the proposed medical service/technology:

177 Lu PSMA i&t is a targeted radionuclide therapy that is administered within accredited nuclear medicine departments as an outpatient service. It involves an intravenous injection and there is no specific preparation on behalf of the patient.

An oncology specialist will identify a patient with progressive metastatic prostate cancer as one who will benefit from, and appropriate for, Lu PSMA therapy.

Screening with PSMA PET will determine if the patient has an adequate level of PSMA 'target' at all sites of measurable disease such that they will be expected to derive significant benefit from the treatment. Currently this is felt to be an SUV max > 15 at a single site and > 10 at all sites of measurable disease on the PSMA PET scan with no sites of FDG mismatch, where SUV is a measure of intensity of PSMA uptake on a PET scan and FDG mismatch is indicative of prostate cancer metastases that are not going to be treated by the drug.

Other requirements include platelets > 75 and rising, Hb > 80 and eGFR > 40 mls/min

Once a patient has been identified as appropriate for Lu PSMA therapy based on both PET imaging characteristics, stage in the patient journey, and haematologic and biochemical results (appropriateness will be decided by a theranostics specialist) – a dose of Lu PSMA is booked (it takes approximately 2 weeks to order and have delivered the Lutetium to label chemically to PSMA i&t – which must be done within an accredited radiochemistry facility).

The procedure itself takes some hours in an outpatient setting in an accredited nuclear medicine facility. A cannula is placed in a vein, and the Lu PSMA is administered as a slow intravenous injection. An oral dose of 8mg dexamethasone is also administered at the time of injection to minimise the chance of nausea or transient increase in pain.

The patient will stay isolated in the nuclear medicine facility, encouraged to drink water, until radiation levels reduce to the safe government limit for discharge (25uSv /hour at one metre). The patient is given full radiation safety education on limiting radiation dose to the public, family and caregivers.

Radiation safety guidelines are developed with theranostics physicists according to the AANMS Theranostics position statement.

Imaging (Lu PSMA SPECT CT) involving a whole-body scan is acquired 24 hours following injection – to confirm uptake at tumour sites, and to allow serial imaging quantitation of treatment response.

Repeat doses of Lu PSMA occur at 6 weekly intervals for a maximum of 6 doses – until the patient is no longer clinically benefiting or they do not have significant persistent disease to target with Lu PSMA therapy. The proposed MBS item descriptors have been updated to include criteria for continuing therapy (PART 8 – COST INFORMATION).

On cessation of Lu PSMA therapy, after the patient is no longer clinically benefiting, the patients oncology specialist will determine the next appropriate treatment options based on disease volume and phenotype, patient age, co-morbidities and patient informed decision.

26. Does the proposed medical service include a registered trademark component with characteristics that distinguishes it from other similar health components?

Nο

27. If the proposed medical service has a prosthesis or device component to it, does it involve a new approach towards managing a particular sub-group of the population with the specific medical condition?

No

28. If applicable, are there any limitations on the provision of the proposed medical service delivered to the patient (i.e. accessibility, dosage, quantity, duration or frequency)?

Yes, currently the recommendation is for 6 doses of Lu PSMA therapy at 6 weekly intervals. No trials to date have gone beyond the 6 dose intervals.

Dose per cycle is currently set at between 7.5-8.5 Gbq Lu PSMA intravenously — although recent dose escalation phase 1 trials have found no dose limiting toxicity at significantly higher doses. Previous doses calculations have been set based on estimated delivered radiation dose to non-target organs such as the kidney and salivary glands. However, these dose calculations were undertaken using external beam set limits and it is likely that these calculations have been overestimating dose estimates to non-target organs. It is possible that the radiation dose per injection will be increased in men with higher volume disease in the future.

29. If applicable, identify any healthcare resources or other medical services that would need to be delivered at the same time as the proposed medical service:

No

30. If applicable, advise which health professionals will primarily deliver the proposed service:

Lu PSMA will be administered by nuclear medicine specialists (FAANMS)

31. If applicable, advise whether the proposed medical service could be delegated or referred to another professional for delivery:

Lu PSMA is a radionuclide and involves administering unsealed source radiotherapy which requires the appropriate licencing through the EPA.

32. If applicable, specify any proposed limitations on who might deliver the proposed medical service, or who might provide a referral for it:

Referrals for Lu PSMA therapy will come from medical oncologists, radiation oncologist or oncologic surgeons, with the procedure undertaken by appropriately licenced nuclear medicine specialists.

33. If applicable, advise what type of training or qualifications would be required to perform the proposed service, as well as any accreditation requirements to support service delivery:

The nuclear medicine association has recently developed guidelines for the safe delivery of radionuclide therapy, including minimum safety guidelines for involved organisations and minimal training recommendations for specialists (see appendix). These guidelines have been ratified by the joint specialist advisory committee.

☐ Inpatient private hospital (admitted patient) ☐ Inpatient public hospital (admitted patient) ☐ Private outpatient clinic ☐ Public outpatient clinic	
Emergency Department Private consulting rooms - GP Private consulting rooms – specialist Private consulting rooms – other health practitioner (nurse or allied health) Private day surgery clinic (admitted patient) Private day surgery clinic (non-admitted patient) Public day surgery clinic (admitted patient) Public day surgery clinic (non-admitted patient) Residential aged care facility Patient's home Laboratory Other – please specify below	
Credentialled nuclear medicine departments	
(b) Where the proposed medical service is provided in more than one setting, please describe rationale related to each:	the
N/A	
35. Is the proposed medical service intended to be entirely rendered in Australia?	
☐ Yes ☐ No – please specify below	

PART 6c - INFORMATION ABOUT THE COMPARATOR(S)

36. Nominate the appropriate comparator(s) for the proposed medical service (i.e. how is the proposed population currently managed in the absence of the proposed medical service being available in the <u>Australian health care system</u>). This includes identifying health care resources that are needed to be delivered at the same time as the comparator service):

The appropriate comparator for Lu PSMA therapy in the proposed metastatic castrate resistant prostate cancer space is cabazitaxel chemotherapy and BSc.

The Australian phase II randomised TheraP trial (Lancet Feb 2021) was a head-on comparison of cabazitaxel chemotherapy to Lu PSMA 617 in men with progressive mCRPC. This study showed an improved treatment response rate for Lu PSMA 617 compared to cabazitaxel (66% vs 37% > 50% reduction in PSA). There was also an improvement in rPFS and in both pain scores and quality of life for Lu PSMA 617 to cabazitaxel chemotherapy. The study was not powered for overall survival and these results are not yet available.

A large multinational trial (VISION trial NEJM June 2021) of 850 men randomised Lu PSMA 617 to standard of care (excluding chemotherapy) in men who had previously undergone both androgen signalling inhibitor and docetaxel chemotherapy This study found a 40% improvement in overall survival and a 60% improvement in rPFS compared to standard of care in the mCRPC space.

Based on this evidence Lu PSMA therapy appears optimally placed after at least 1 line of chemotherapy (docetaxel) chemotherapy AND an androgen signalling inhibitor (abiraterone or enzalutamide).

Cabazitaxel chemotherapy is current standard of care treatment for men with mCRPC who have failed first line chemotherapy and androgen signalling inhibition. However, given toxicity concerns many men forgo cabazitaxel treatment in favour of palliative treatment (i.e. BSC). MSAC considered a comparator split of 75% BSC: 25% cabazitaxel appropriate and aligned with previous advice from the PBAC for medicines in later-line mCRPC treatment (olaparib March 2021 PSD).

BIO-EQUIVALENCE OF Lu PSMA i&t and Lu PSMA 617

Radiation dose delivery of Lu PSMA i&t and Lu PSMA 617 in men with prostate cancer is nearly identical. Comparative work on the 2 compounds undertaken in Germany demonstrate clinically equivalent radiation dose delivery to metastatic tumour deposits in addition to non target organs such as salivary glands and kidneys.

The near identical physical and biological properties of these 2 radionuclide peptides suggest that they will have a similar treatment response in vivo. This has been the clinical experience of Australian sites that are currently using the 2 agents extensively for clinical (Lu PSMA i&t) and trial (Lu PSMA 617) work.

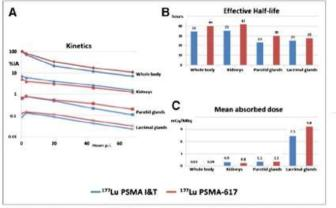


FIGURE 2. Biodistribution and dosimetry results for normal organs in patients treated with different PSMA radioligands (median uptake in percentage injected activity [%IA]). (A) Kinetics. (B) Effective half-life in hours. (C) Mean absorbed dose in mGy/MBq $(n = 38 \text{ for } ^{177}\text{Lu-PSMA-IAT})$ and $n = 19 \text{ for } ^{177}\text{Lu-PSMA-II})$.

This Figure shows the biodistribution of Lu PSMA 617 and Lu PSMA i&t in a 56 patient trial from Germany¹. It demonstrates almost identical mean absorbed doses and washout across non target organs — including kidney, parotid and lacrimal glands. There is minimal dose to bone marrow with either agent.

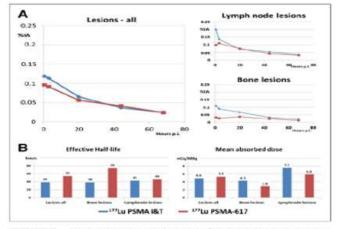


FIGURE 3. (A) Kinetics of tumor lesions and comparative results using 177Lu-PSMA-8T (blue) and 177Lu-PSMA-617 (red) for all lesions, lymph node metastases, and bone metastases. (B) Dosimetric results for different metastases. %IA = percentage injected activity; p.i. = after injection.

Tumour doses between Lu PSMA i&t and Lu PSMA 617 are also identical with radiation dose delivered not statistically different between the 2 agents.

This indicates that treatment responses will also be identical. This has certainly been the case clinically. No difference in treatment responses have been observed.

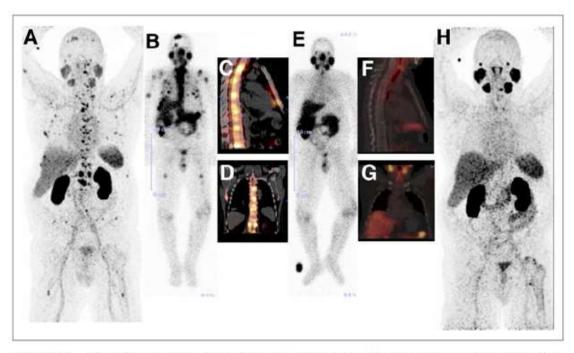


FIGURE 4. Complete remission of disease and 100% decline in serum PSA, sustained for over 4 mo after PRLT. (A) Numerous ⁶⁸Ga-PSMA-avid skeletal metastases on PET/CT maximum-intensity-projection image before PRLT. (B–D) Excellent uptake on ¹⁷⁷Lu images during first treatment (B, whole-body anterior image 20 h after injection) (C and D, SPECT/CT images 41 h after injection). (E–G) Significantly reduced uptake on images after second PRLT 2 mo later (E, whole-body anterior image 20 h after injection) (F and G, SPECT/CT images 45 h after injection). (H) Complete resolution of metastases on ⁶⁸Ga-PSMA PET/CT image 4 mo after initiation of PRLT.

A case of complete metabolic response to Lu PSMA i&t therapy¹. This experience has been repeated multiple times in our department in men treated clinically with SAS scheme Lu PSMA i&t therapy, and across Australia for men with DVA approved treatments, or who are able to self-fund.

37.	Does the medical service (that has been nominated as the comparator) have an existing MBS item
	number(s)?

Yes (please list all relevant MBS item numbers below)

No

38. (a) Will the proposed medical service/technology be used in addition to, or instead of, the nominated comparator(s)?

☐ In addition to (i.e. it is an add-on service)
☐ Instead of (i.e. it is a replacement or alternative)

Instead of cabazitaxel and BSc.

(b) If yes, please outline the extent to which the current service/comparator is expected to be substituted

As noted above, MSAC considered a comparator weighting of 75% BSC: 25% cabazitaxel as appropriate.

PART 6c CONTINUED - INFORMATION ABOUT ALGORITHMS (CLINICAL MANAGEMENT PATHWAYS)s

39. Define and summarise the CURRENT clinical management pathway (algorithm) that patients follow when they receive the COMPARATOR service (i.e. the landscape <u>before</u> the proposed service is introduced). An easy-to-follow flowchart is preferred, depicting the current <u>clinical management</u> <u>pathway</u>), but dot-points would be acceptable. Please include health care resources used in the current landscape (e.g. pharmaceuticals, diagnostics and investigative services, etc.).

As presented in Figure 5 and 6 of the original ADAR (MSAC 1686).

Figure 2 Current clinical management algorithms

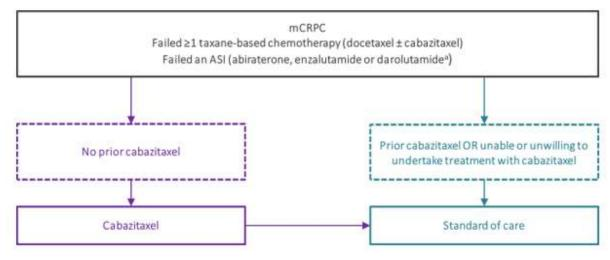
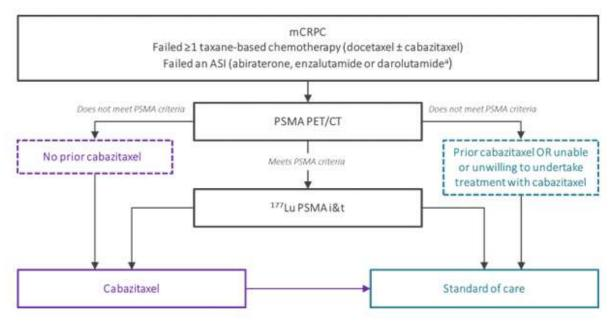


Figure 3 Proposed clinical management algorithms



40. Define and summarise the PROPOSED clinical management pathway (algorithm) that patients would follow <u>after</u> the proposed service/technology is introduced, including variation in health care resources.

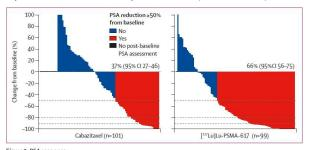
On cessation of Lu PSMA therapy, after the patient is no longer clinically benefiting, the patients' oncology specialist will determine the next appropriate treatment options based on disease volume and phenotype, patient age, co-morbidities and patient informed decision.

PART 6d – INFORMATION ABOUT CLINICAL OUTCOMES

41. Summarise the clinical claims for the proposed medical service against the appropriate comparator(s), in terms of consequences for health outcomes (comparative benefits and harms):

Comparator 1. Cabazitaxel chemotherapy (Evidence for 177Lu PSMA 617 from the TheraP trial – Lancet 2021)

Improved treatment response rates (66% vs 37%) for Lu PSMA compared to cabazitaxel⁷



- Figure 2: PSA response
 PSA=prostate-specific antigen. 177Lu=lutetium-177.
- Improved progression free survival at 12 months with 19% progression free with Lu PSMA vs 3% with cabazitaxel.
- Deterioration-free survival for global health status at 6 months was better for Lu-PSMA at 29% vs 13% for cabazitaxel.

No direct prospective comparison has been undertaken between cabazitaxel and 177 Lu PSMA i&t.

Results for TheraP at 3 years of median follow-up became available during the evaluation of ADAR 1686 and were presented in the pre-MSAC commentary responses. A summary of these results is provided in Table 1, Figure 4 and Figure 5.

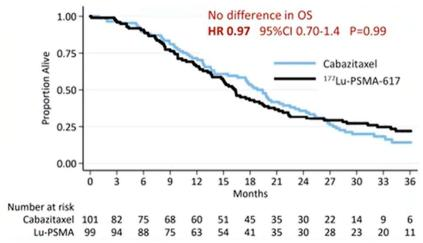
Table 1 Overview of OS and PFS in TheraP at median follow-up 36 months

	¹⁷⁷ Lu-PSMA-617 (n=99)	Cabazitaxel (n=101)	
Median follow-up, months	36	36	
Death, n (%)	77 (77.8)	70 (69.3)	
OS (ITT)			
Restricted mean survival time to 36 months, months	19.1	19.6	
Difference (95% CI)	-0.5 (-3.7 to +2.7)		
HR, 95% CI; p-value	0.97 (0.70, 1.4); 0.99		
PFS (PSA and radiographic) (ITT)			
Restricted mean survival time to 36 months, months	7.1	5.0	
Difference (95% CI)	2.1 (NR)		
HR, 95% CI; p-value	0.62 (0.45, 0.85); 0.0028		
· · · · · · · · · · · · · · · · · · ·			

Source: Hofman et al., 2022

Abbreviations: ¹⁷⁷Lu-PSMA, ¹⁷⁷Lutetium prostate-specific membrane antigen; CI, confidence interval; HR, hazard ratio; ITT, intention-to-treat; NR, not reported; PFS, progression-free survival; PSA, prostate specific antigen

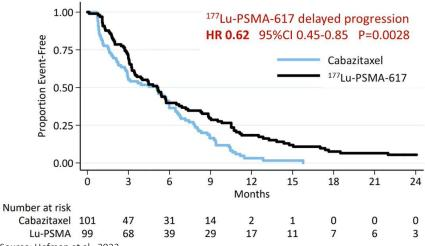
Figure 1 Kaplan-Meier of OS in TheraP at median follow-up 36 months (ITT)



Source: Hofman et al., 2022

Abbreviations: ¹⁷⁷Lu-PSMA, ¹⁷⁷Lutetium prostate-specific membrane antigen; CI, confidence interval; HR, hazard ratio; ITT, intention-to-treat; OS, overall survival

Figure 2 Kaplan-Meier of PFS (PSA and radiographic) in TheraP at median follow-up 36 months (ITT)



Source: Hofman et al., 2022

Abbreviations: ¹⁷⁷Lu-PSMA, ¹⁷⁷Lutetium prostate-specific membrane antigen; CI, confidence interval; HR, hazard ratio; ITT, intention-to-treat; PFS, progression-free survival; PSA, prostate specific antigen

Comparator 2. BSc. (Evidence for 177 Lu PSMA 617 from the VISION trial was presented in the ADAR). No further updates to this data are available.

42. Please state what the overall clinical claim is:

Lu PSMA therapy improves overall survival by 40% and progression free survival by 60% compared to standard of care in mCRPC post docetaxel and androgen signalling inhibition 6

While the level 1 evidence for Lu PSMA has been undertaken with Lu PSMA 617 – Lu PSMA i&t is chemically almost identical to Lu PSMA 617 with evidence to show the comparative radiation dose delivered to tumour deposits and non-target organs is not significantly different1. Treatment response rates for Lu PSMA 617 and Lu PSMA i&t are also very similar, and are treated equivalently in the EANM guidelines for 177 Lu PSMA therapy12

Lu PSMA i&t is a non-pharma supported off patent peptide that is available to the Australian prostate cancer community. It is already being used extensively across Australia as an available alternative to Lu PSMA 617, with excellent clinical effect. Lu PSMA i&t is now funded through DVA for veterans under the SAS special access scheme, and a clinical service is provided at many centres at direct cost to the patient.

This is creating significant inequity of access to treatment that prolongs life and improves morbidity due to the lack of generally available funding.

The clinical claim remains unchanged for this resubmission i.e. PSMA PET/CT and ¹⁷⁷Lu PSMA results in superior safety and effectiveness compared with cabazitaxel, and inferior safety and superior effectiveness compared with BSc. ESC considered these clinical claims to be reasonable, albeit the incremental OS benefit vs. cabazitaxel was not conclusive (*1686 Ratified PSD, pg. 37*). Additionally, MSAC accepted the high certainty from the evidence that ¹⁷⁷Lu PSMA (i&t) therapy is acceptably safe and effective (*1686 Ratified PSD, pg.12*).

43. List the key health outcomes (major and minor – prioritising major key health outcomes first) that will need to be measured in assessing the clinical claim for the proposed medical service/technology (versus the comparator):

Key health outcomes:

- 1. Progression free survival/treatment response
- 2. Key quality of life indicators
- 3. Pain score improvement
- 4. Patient related outcomes measuring improved quality of life parameters
- 5. Bioequivalence for Lu PSMA i&t and Lu PSMA 617

PART 7 – INFORMATION ABOUT ESTIMATED UTILISATION

Updates to the budget impact and utilisation estimates to align with this resubmission will be provided in the resubmission ADAR.

- 44. Estimate the prevalence and/or incidence of the condition in the proposed population:
 - 3000 men die from prostate cancer every year in Australia.
- 45. Estimate the number of times the proposed medical service/technology would be delivered to a patient per year:
 - An average of 4 doses will be delivered for each patient treated.
- **46.** How many years would the proposed medical service/technology be required for the patient?

 Doses are generally delivered within the course of one year.
- 47. Estimate the projected number of patients who will utilise the proposed medical service(s) for the first full year:
 - Based on current trial enrolment and clinical demand 500 men per year would utilise Lu PSMA therapy.
- 48. Estimate the anticipated uptake of the proposed medical service/technology over the next three years, factoring in any constraints in the health system in meeting the needs of the proposed population (such as supply and demand factors), as well as provide commentary on risk of 'leakage' to populations not targeted by the service.
 - Demand would be expected to increase by 10-15% per year until it reaches capacity, which would be 60% of the men who die from metastatic prostate cancer each year (1800 men per year).

PART 8 – COST INFORMATION

49. Indicate the likely cost of providing the proposed medical service. Where possible, please provide overall cost and breakdown:

Cost of provision of GLP compliant 177 Lu PSMA i&t service within a credentialed nuclear medicine facility. This will need to encompass:

- a. Production cost
- b. Cost of the treatment visit to the facility and cost of the treatment chair.
- c. Cost of post therapy SPECT imaging.

Production costs for GLP compliant production will include radiochemist time, equipment, facility maintenance costs, Lutetium 177 cost and peptide costs.

Estimated cost \$6,000/patient dose of 177 Lu PSMA i&t

Cost of treatment visit and post therapy SPECT scan (including medical consult, physicist, nuclear medicine technologist and nursing care)

Estimated cost \$2,000/patient visit

Expected cost of treatment \$8,000/treatment or a maximum of \$48,000 for a course of 6 treatments over 36 weeks

The estimated costs above are based on a GLP compliant production method. It would be expected that a GMP compliant production method with centralised production through a commercial company would significantly increase cost of delivery of product and would also significantly delay availability of product in the medium term. This is currently available from overseas with a \$10,000 USD cost /dose delivered

The authors advocate for GLP compliant product as is currently occurring across Australia as a highly cost - effective method for service delivery and production with thousands of doses administered safely both in a trials setting and clinically using the SAS access scheme.

Currently, there is no plan for Novartis to introduce 177Lu PSMA 617 to Australia. However, the closest equivalent currently commercially available by Novartis – 177 LuTATHERA (DOTA) for neuroendocrine malignancies in the USA and Europe is \$45,000 USD/dose or \$180,000.00 USD (\$250,000 AUD) for a course of 4 injections.

It is expected that 177 Lu PSMA 617 will be similarly priced, if not higher.

50. Specify how long the proposed medical service/technology typically takes to perform:

Each treatment requires approximately 4 hours in a theranostics facility

51. If public funding is sought through the <u>MBS</u>, please draft a proposed MBS item descriptor to define the population and usage characteristics that defines eligibility for the medical service/technology.

The proposed item descriptor for PSMA PET is presented below and remains unchanged.

Category 5 - Diagnostic Imaging Services

MBS item XXXX

Whole body prostate specific membrane antigen (PSMA) positron emission tomography (PET) study, performed for the assessment of suitability for Lutetium 177 PSMA therapy in a patient with metastatic castrate resistant prostate cancer after progressive disease has developed while on at least one taxane chemotherapy and at least one androgen receptor signalling inhibitor.

(R) (Anaes)

Fee: \$1,300 Benefit: 85% = \$1,190

The proposed item descriptor for 177 Lu PSMA is presented below, with separate item descriptors for initial and continuing phases of treatment to ensure appropriate use of 177 LuPSMA in patients who continue to derive benefit from treatment.

The proposed eligibility criteria for initial treatment require evidence of PSMA-avid disease on a PSMA PET scan. In order to have a clinical response to LuPSMA therapy, sites of metastatic disease must have an adequate therapeutic target (adequate PSMA receptor expression) at all active sites of disease. Requiring an SUVmax > 15 at a single site and > 10 at all sites of measurable disease on PSMA PET ensures the patient has a PSMA receptor density at which a treatment response will be expected.

Eligibility criteria for continuing treatment will require a patient to have demonstrated either a treatment response, with a fall in PSA or stable PSA after the first 2 doses of ¹⁷⁷Lu PSMA. If a patient demonstrates disease progression (a rise in PSA as per PCWG3 criteria [rise in PSA > 2 ng/mL confirmed with a second test at least 2 weeks apart], or sites of soft tissue disease progression on diagnostic CT) subsequent to dose 2 of ¹⁷⁷Lu PSMA, this patient will be considered to have treatment resistant disease and would not be eligible for ongoing cycles of Lu PSMA. If there is no PSA rise and no new sites of soft tissue metastatic disease on CT, patients will be eligible for further Lu PSMA therapy up to a maximum 6 cycles.

Category 3 - Therapeutic Procedures T3. Therapeutic Nuclear Medicine

MBS item ZZZZ

Treatment phase: initial treatment

Administration of Lutetium 177 PSMA followed 24 hours later by whole body Lu PSMA single-photon emission computed tomography (SPECT) for treatment of a patient with metastatic castrate resistant prostate cancer, who is PSMA-positive as determined by PSMA PET defined as SUVmax >15 at a single site of disease and SUVmax >10 at all sites of measurable disease, after progressive disease has developed while on at least one taxane chemotherapy and at least one androgen receptor signalling inhibitor

A patient is eligible to claim once per cycle up to a maximum of 2 cycles in the initial treatment phase.

Fee: \$8,000 Benefit: 85% = \$6,800

Category 3 - Therapeutic Procedures T3. Therapeutic Nuclear Medicine

MBS item YYYY

Treatment phase: continuing treatment

Administration of Lutetium 177 PSMA followed 24 hours later by whole body Lu PSMA single-photon emission computed tomography (SPECT) for treatment of a patient with metastatic castrate resistant prostate cancer, if:

- a service to which item ZZZZ has been provided; and
- the patient must not have developed disease progression while receiving Lutetium 177 PSMA for this
 condition

Disease progression for the purposes of administering MBS item YYYY is defined as a rise in PSA of > 2 ng/mL confirmed by 2 tests a minimum 2 weeks apart or evidence of new soft tissue metastases on diagnostic CT as per RECIST criteria.

A patient is eligible to claim once per cycle up to a maximum of 4 cycles in the continuing treatment phase.

Fee: \$8,000 Benefit: 85% = \$6,800

52. If public funding is sought through an <u>alternative (non-MBS) funding arrangement</u>, please draft a service description to define the population and usage characteristics that defines eligibility for the service/technology.

N/A

28 | Application Form

References:

- 1. Baum RP, Kulkarni HR, Schuchardt C, et al. 177Lu-Labeled Prostate-Specific Membrane Antigen Radioligand Therapy of Metastatic Castration-Resistant Prostate Cancer: Safety and Efficacy. *J Nucl Med.* 2016;57(7):1006-1013.
- 2. Bulbul O, Unek IT, Kefi A, Tuna EB, Bekis R. Factors affecting overall survival and progression-free survival in patients with metastatic castration resistant prostate cancer received (177)Lu PSMA I&T therapy. *Hell J Nucl Med.* 2020;23(3):229-239.
- 3. Heck MM, Tauber R, Schwaiger S, et al. Treatment Outcome, Toxicity, and Predictive Factors for Radioligand Therapy with (177)Lu-PSMA-I&T in Metastatic Castration-resistant Prostate Cancer. *Eur Urol.* 2019;75(6):920-926.
- 4. Barber TW, Singh A, Kulkarni HR, Niepsch K, Billah B, Baum RP. Clinical Outcomes of (177)Lu-PSMA Radioligand Therapy in Earlier and Later Phases of Metastatic Castration-Resistant Prostate Cancer Grouped by Previous Taxane Chemotherapy. *J Nucl Med.* 2019;60(7):955-962.
- 5. Calopedos RJS, Chalasani V, Asher R, Emmett L, Woo HH. Lutetium-177-labelled anti-prostate-specific membrane antigen antibody and ligands for the treatment of metastatic castrate-resistant prostate cancer: a systematic review and meta-analysis. *Prostate Cancer Prostatic Dis.* 2017;20(3):352-360.
- 6. Sartor O, de Bono J, Chi KN, et al. Lutetium-177-PSMA-617 for Metastatic Castration-Resistant Prostate Cancer. *N Engl J Med.* 2021.
- 7. Hofman MS, Emmett L, Sandhu S, et al. [(177)Lu]Lu-PSMA-617 versus cabazitaxel in patients with metastatic castration-resistant prostate cancer (TheraP): a randomised, open-label, phase 2 trial. *Lancet*. 2021;397(10276):797-804.
- 8. Hofman MS, Violet J, Hicks RJ, et al. [(177)Lu]-PSMA-617 radionuclide treatment in patients with metastatic castration-resistant prostate cancer (LuPSMA trial): a single-centre, single-arm, phase 2 study. *Lancet Oncol.* 2018.
- 9. Crumbaker M, Pathmanandavel S, Yam AO, et al. Phase I/II Trial of the Combination of (177)Lutetium Prostate specific Membrane Antigen 617 and Idronoxil (NOX66) in Men with End-stage Metastatic Castration-resistant Prostate Cancer (LuPIN). *Eur Urol Oncol.* 2020.
- 10. Emmett L, Subramaniam S, Joshua AM, et al. ENZA-p trial protocol: a randomized phase II trial using prostate-specific membrane antigen as a therapeutic target and prognostic indicator in men with metastatic castration-resistant prostate cancer treated with enzalutamide (ANZUP 1901). *BJU Int.* 2021.
- 11. Dhiantravan N, Emmett L, Joshua AM, et al. UpFrontPSMA: a randomized phase 2 study of sequential (177) Lu-PSMA-617 and docetaxel vs docetaxel in metastatic hormone-naive prostate cancer (clinical trial protocol). *BJU Int.* 2021.
- 12. Kratochwil C, Fendler WP, Eiber M, et al. EANM procedure guidelines for radionuclide therapy with (177)Lu-labelled PSMA-ligands ((177)Lu-PSMA-RLT). *Eur J Nucl Med Mol Imaging*. 2019;46(12):2536-2544.